

GS Technical Data Sheet

GS EFB625

Performance

Voltage 12V Capacity (20-hour) 230Ah Cold Cranking Amps (EN1) 1400A

Dimensions

Length516mmWidth274mmHeight236mm

Weights & Measures

Mean Weight with Acid 56.2kg

Container Features

Case Type DIN C
Cell Layout 3
Hold Down N
State of Charge Indicator
Handles

Technology

Recommended Charge Rate A

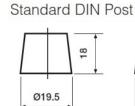
Performance Marking W3-C2-V4-M1

GS EFB SARTY DUTY 12 230 1400 FF 66 FFB625

Terminal Type

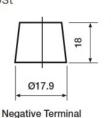
Cell Assembly Layout

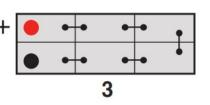
Battery Hold-down

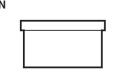


Positive Terminal

T1









Data Sheet generated on 22/04/2021 - E&OE